
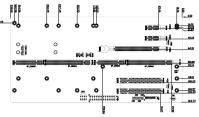
PE-6S-R20

Mounting holes compatible with PCI-7S PE-6SD2

Mounting holes compatible with PCI-6SD

2U Type





PE-6S-R20 2 PCI slots RACK-305G-R20 4U Rack-mount Industrial Chassis RACK-360G-R20 4U Rack-mount Industrial Chassis RACK-814G -R20 4U Rack-mount Industrial Chassis RACK-3000G-R20 4U Rack-mount Industrial Chassis PAC-1700G-R20 7 Slot Full Size Industrial Chassis PAC-125G-R20

Ordering Information

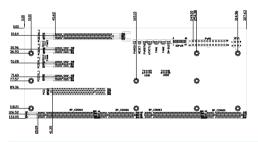
PICMG1.3 6 slots backplane with 1 PCIe X16 and 2 PCIe X1 and

10 Slot Full Size Industrial Chassis

PE-6S3

Mounting holes compatible with PCI-6S





Ordering Information

6 Slots Backplane with 1 PCIe x16 and 3 PCIe x1 and 1 PCI slot. PE-6S3-R10 PAC-106G-R20 16 Slots Full Size Industrial Chassis

PAC-107G-R20 *1 6 Slots Full Size Industrial Chassis 6 Slots Full Size Industrial Chassis PAC-1000G PACO-506F 6 Slots Full Size Industrial Chassis

*1: when using a PCle x16 add-on card, the length of the card must not exceed 167mm or 6.57inches.

PE-6SD

Mounting holes compatible with PCI-6SD





Ordering Information

PE-6SD-R10 5 Slots Backplane with 1 PCle x 16 and 3 PCle x 1 slot. RACK-221G 6 Slots Full Size Industrial Chassis

RACK-2100G 6 Slots Full Size Industrial Chassis

Right side

Left side




Ordering Information

PE-6SD2-R10 5 Slots Backplane with 1 PCIe x16 and 2 PCIe x1 and 1 PCI slot. RACK-221G 6 Slots Full Size Industrial Chassis

RACK-2100G 6 Slots Full Size Industrial Chassis

PE-7S

Mounting holes compatible with PCI-7S




Ordering Information

PE-7S-R10 7 Slots Backplane with 1 PCle x 16 and 2 PCle x1 and 3 PCl slot. PAC-1700G-R20 7 Slots Full Size Industrial Chassis

PE-7S2

Mounting holes compatible with PCI-7S





Ordering Information

7 Slots Backplane with 1 PCIe x 16 and 4 PCIe x 1 and 1 PCI slot. PE-7S2-R10 PAC-1700G-R20 7 Slots Full Size Industrial Chassis

3

6